Volume 13, No. 2, 2022, p. 1354 - 1362 https://publishoa.com

ISSN: 1309-3452

A Framework for low energy application device using combined WSNs with IoT

¹Dr. M. Sumathi, ²Dr. S. Prasath, ³Dr. R. Sankara subramanian

¹Assistant Professor, Department of Computer Science, Kamban College of Arts and Science, Sulthanpet, Pollachi Road, Coimbatore -641669.

ABSTRACT

Lower Information Rate Areas Networking (LR-WPAN) has become adopted various many purposes as the Internet of Things (IoT) has grown. However, with the order that could improve connection, productivity, overall geographical distribution, those systems must be integrated. This same previous implementation of LPWAN throughout registered wavelengths, particularly narrowband IoT (NB-IoT) but instead protracted development for computer category interactions Long-Term Evolution for Machine (LTE-M), something that has always been formalized techniques something which would also begin to evolve as component of this same 5th Generation (5G) benchmarks, has fostered such incorporation. One such study provides one hybrid networking development technique based on LR-WPAN but also LPWAN capabilities. Another subsystem architecture is used to effectively join different connections across this same equipment element. Here's another illustration of combining any older IEEE 802.15.4 infrastructure using NB-IoT. Innovative single endpoints, which operate both clustered masters, being integrated could do purpose. This study examines these many facets underlying various integrated broadcaster's development but instead functioning. Additionally suggested was that Dynamic Link Selection (DLS) mechanism, whereby clustering descriptors continuously decide their optimal experts upon connection performance but furthermore transport source. Comprehensive computations demonstrate that using the DLS method improves batteries consumption greatly across double terminals, typically having the system's greatest resource requirements.

Keywords: NB-IoT; DLS algorithms; reduced broadening networking

1. Introduction

Correspondence must have historically considered thought regarded simply another sort from human-to-human (H2H) interaction. Nevertheless, growing demands increasing commercial automating but also data computing, along with combined improvements throughout miniaturization technology, should have also prompted development study if a new larger idea about connections, which incorporates machine-to-machine (M2M) interactions[1]. Because of the direct result, M2roots, M's emerging Internet of Things (IoT) must have grown can facilitate, multiple techniques, and delivering participatory but completely interconnected ecosystems throughout various environments [2]. Another amongst several IoT accelerators involves wirelessly communications. This same nearly unprecedented rise for cellular networks necessitates judicious utilization utilizing electromagnetic frequencies. Such enormous machine-type communication (MTC) services having been developed within such authorized frequency by given five generations (5G) standard can address this large rise within mobile networking, whereby integration but also optimization presents considerable issues[3]. Different sorts such communications can help meet future IoT needs [4]. Economic management technologies, intelligent communities, ecological surveillance, intelligent metered, commuting, and means the greater all employ reduced transfer rates wirelessly personalized areas networking (LR-WPAN).

²Assistant Professor, School of Computer Science, VET Institute of Arts and Science Co-Education College, Thindal, Erode

³Principal, Erode Arts and Science College (Autonomous), Erode

Volume 13, No. 2, 2022, p. 1354 - 1362 https://publishoa.com

ISSN: 1309-3452

2. Related works

At the beginning began, variability refers to the overall usage of many radio access networks (RANs) at this same time, particularly described within [5]. The key development objectives regarding homogeneous clouds RANs remain operational improvements, interfering avoidance, and capacity optimization. Taking much more in technique towards this same construction building super-duper heterogeneity networking such an example [6]. Despite certain writers referring to unregistered frequency networking called homogeneous networking, wireless word variability has usually primarily designated exclusively authorized in-band channel systems. Furthermore, whenever wirelessly but also elevated cable technologies were combined, hybrids networking emerge [7]. For instance, broadband fibers optical transmission backbone infrastructure includes certain comparatively tiny wirelessly subdomains. Their creation for MAC but also networking layers techniques in modern dispersion bandwidth accessibility infrastructures is streamlined but also electricity.

Furthermore, interoperable refers towards enabling integration between multiple wirelessly networks using any customer framework across various top tiers within this same IoT hierarchy [8]. Telecommunications were usually alternatively programmed under either instance, therefore, the possibility may modulation information using multiple algorithms was therefore accessible. Integration amongst Zigbee with Bluetooth Low Energy connections, as well as this same Common Communication Association methodology but also this same IEEE 11073 standards. Cooperative communication (CC), on the same hand, takes use by inherent broadcaster aspect most wirelessly networks, whereby many pathways have been evaluated while sending a single message[9]. Because switches should be actively regulated to obtain a noticeable advantage beyond any straight connection, multiplexing has been considered viewed potentially very viable technology towards enhancing overall total throughput with wirelessly networks [10.]

Technical bibliography [11-13] has examples of networking integrated either technical technological industry equipment stage. The time division multiple access (TDMA) sequencing that was planned should adapt towards highly optimized integrated infrastructure depending around LoRa with NB-IoT techniques [14]. Within this same Industrial 4.0 business, these integrated meshes networks from an individual product layer have been implemented could collect fieldwork measurements including contextual knowledge, using BLE but also LoRa protocols. Simultaneous connection LTE/5G and WLAN for individual usage cellular smartphones was very common within contemporary publications. This research offers proposed hardware integrated networking having a unique cluster-based design, which differs from previous research in many ways.

3. Proposed Architecture

This envisioned hybrid network combines this same existing LRWPAN terminals alongside updated equipment that support both NBIoT and IEEE 802.15.4g connection. Double strands were network moniker given to your most recent equipment. Figure 1 shows the proposed integrated networking structure above the hardware levels, with networks coordinated across clustered including additional double endpoints acting for CHs. Dependent upon whether the connection was constantly adopted, double endpoints could broadcast information either FFD controllers within this same 802.15.4 networks either with the information integrators from this same protoplanetary EDs over NBIoT at whatever moment. Clustering was hierarchy arranged, with single CH but also multiple EDs connecting behind them. Let each other just call m this same greatest quantity many EDs that can become linked with a single CH. Every cluster being given with diamond architecture, which replaces their previous branch architecture, which permitted upwards approximately 4 jumps. For such a result, overall frequency data packet forwarding being decreased, your cable network resource consumption improves, therefore overall latencies decrease.

Layer 1 (L1) CHs have constant communication between the networks manager but also may transmit messages received tier 2 (L2) CHs. Complexes B and C in Fig.1 are L1 groupings, whereas complexes A and D represent L2 gatherings. These CH nodes would neither produce additional knowledge and only acts simply as this conduit for the sake of simplification. When comparison over that previous LRWPAN thatimproved topology reduces this same overall quantity connected gateways.

Volume 13, No. 2, 2022, p. 1354 - 1362

https://publishoa.com ISSN: 1309-3452

These prototype LRWPAN gateways were repurposed into EDs. Furthermore, merely simply connecting additional CH connections, any merged channel's ED populace might grow significantly in comparison to half the overall count of EDs within their previous networks.

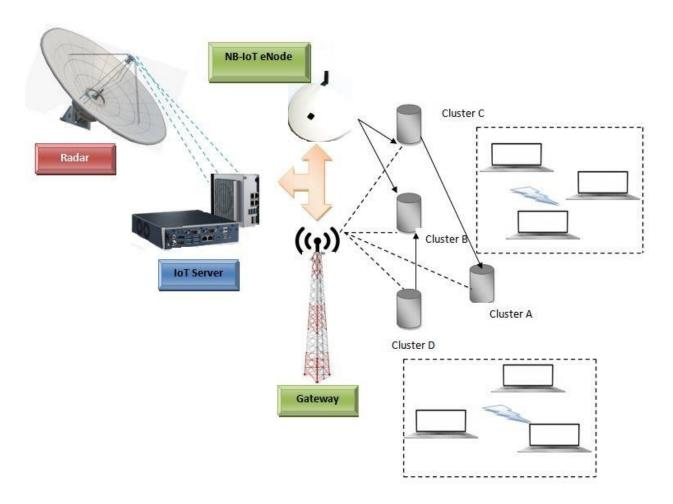


Figure 1. Subsystem topologies networks infrastructure

When these newly merged networks can start booted, another OTA software download must be performed on each LR-WPAN GW, utilizing that same upgrading method with previously preceding networking. This launching process begins when your firmware has gotten downloaded. These stations comprising most newly integrated networking employ this same comparable identification mechanism like several previous 802.15.4 networks that find local parental location (any duality component functioning like CH). Each double vertice requires one separate method of the startup. Within this same resulting networks, individual vertices typically behave like EDs. During this network's construction process, multiple endpoints could either preset whether L1 but rather L2 CHs. However, overall ultimate interconnectivity architecture is determined by network duration but also the efficiency of links amongst locations. L1 CHs look for a commander without whom they can collaborate. Operators might retransmission information across their various mobile connections if attackers succeeded. These might revert to L2 CHs if these collapsed, allowing them to interface all neighboring CHs including the underlying NB-IoT ecosystem.Regarding areas where NB-IoT availability is limited, any CH would exclusively use standard LR-WPAN connectivity. Whenever either CH becomes unable could locate another significantly greater equipment (i.e., this same GW

Volume 13, No. 2, 2022, p. 1354 - 1362

https://publishoa.com

ISSN: 1309-3452

with each L1 CH) enabling IEEE 802.15.4 relationship, this same LPWAN connection may become this same sole option. Further information about the relationship but instead forwarding may be found within this same upcoming paragraph.

Everyone among those areas works in an exactly comparable way. This same quantity 1 is given to this same initial linked nodes, this same quantity 2 to this same following, among such forward. Both clusters identities, as well as shorter names from all too both devices from Fig.2, are listed within Tables 1. Assume instance clusters C's CH gets another communication with that sender node 0x4105. That reroutes this communication because this would neither correspond with either of the other EDs within this cluster. Everything just accomplishes such by masking every target number with 0xFF00 but instead retransmitting every information towards this same resultant location (that is, 0x4100, which is the address of the CH of cluster A). Unlike previously indicated, every function for individual stations from this same previous LR-WPAN can be changed within a new merged network.

Table 1. Clusters identities corresponding CH locations

Cluster	Level	L1-Bits	L2-Bits	ID	CH Address	Parent group	Some Address	ED
A	1	001	0000	0x50	0x3000	-	A1: 0x5101	
В	2	010	0001	0x51	0x5100	0x50	A5: 0x5105	
C	2	001	0001	0x31	0x3100	0x30	B3: 0x3003	
D	1	010	0000	0x50	0x5000	-	B4: 0x3004	
							C2: 0x5002	
							C6: 0x501A	
							D6: 0x3106	
							D9: 0x3019	

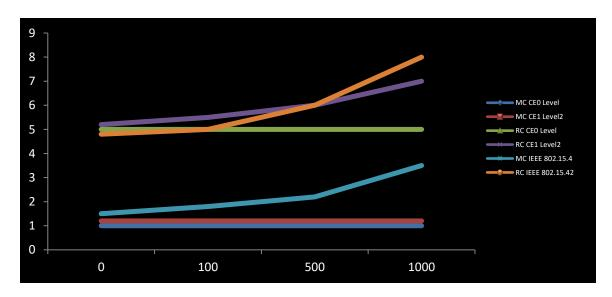


Fig 3: Periodic batteries deterioration

4. Results and Discussions

This same NS-3 emulator was employed in this experiment. That enables you that represent overall historical behaviors among endpoints within any networks that were spread over any given physical region rather than had pre-defined messaging

Volume 13, No. 2, 2022, p. 1354 - 1362

https://publishoa.com ISSN: 1309-3452

needs using this same C++ or Twitter computer technologies. NS-3 provides enables this same choosing among different communications methods as well as enabling addition additional supporting expansions allowing enabling installation either additional innovations including alterations with current PHY but instead MAC levels. This investigation's general objective consisted thus continues to communicate implement: this same "lte" component was adjusted so meet on this same NB-IoT specification, whereas this same "LR-WPAN" component served provided another foundation underlying their integrated channel's IEEE 802.15.4 connections. Experiments let researchers describe underlying performance underlying this same offered framework but instead assess this same recommended DLS technique for CHs. Variations were used that execute 500 repetitions across a specified timeframe with relevance. This simulated timeframe span is 1-year continuous networking performance but rather unless our CH energy capacity drops beneath any predetermined amount.

Because of their necessity must accomplish these operations including obtaining isolated information, combining, but also transmitting packages forward central eNodeB but rather an LR-WPAN administrator, like throughout wireless traditional IEEE 802.15.4 networks, these sites whose supported overall largest resource consumption typically ones which resynchronize intermediate communications from this same EDs. As a result, those statistics shown below are from particular CH networks that have their maximum power use. Envision another networking that is made up of 5 components (three CHs acquire an L1 hierarchy role, the rest are L2 CHs). NT was another amongst those primary factors being investigated, with their implications for overall electricity expenditure but instead dependability being examined. The connections were positioned free randomly. Following an introduction, sensors are automatically turned upon.

Except explicitly specified, every ED sends sensor weekly transmission containing its capacity of approximately 6 B, gathering readings of certain significance. Various networking monitoring but instead administration communications which being transmitted within several DL were included here. Figure 2 displays the overall NB-IoT configuration whenever something was used because of your preferable channel. Keep wireless mind how the primary characteristics are negotiated between the UE and also the eNodeB. This same minimum energy consumption on each node, according to 3GPP, is 5 Wh. Some practically determined electricity expenditure inputs statistics from IEEE 802.15.4 but also NB-IoT signal repeaters were shown throughout Figures 4 through 5.Picture 2 depicts the average energy drain sustained using single CH over this same course and each month considering this same various commitment: (1) while the NB-IoT connection gets specified that preferable, interactions across the primary bridge but also subsidiary bridge, whereas (2) when IEEE 802.15.4 was designated that preferable, interactions between the primary connection but also subsidiary connection. Take into account whether individual among every section's CHS gets allocated towards this same greatest degree overall covering enhancement.CE1 is this same highest category, whereas CE0 is this same lowest. This same charge is being consumed faster pronouncedly increasing this same rise throughout increasing frequency consecutive parts within overall UL when your CE1 levels get adjusted without a much larger frequency of repeats. These same plots depict both L1 CH and L2 CH having either maximum power use, representing the most catastrophic situation scenario.

Table 2. Setting up your selected NB-IoT connection

Parameter		Value	Value		
Extended timer		13.6 days	13.6 days		
Active timer		1.5mins			
CE levels	CE0 level	UL: 3 repetitions	DL: 5 repetitions		
	CE1 level				
UL transmission block time	,	UL: 25 repetitions	DL: 65 repetitions		
Windows per eDRX stage		9ms	9ms		
		4			

Volume 13, No. 2, 2022, p. 1354 - 1362

https://publishoa.com ISSN: 1309-3452

Table 3: Utilization of electricity across the NB-IoT connection.

State	Power Consumption
Idle	20 mW
Transmission	754 mW
Reception	198 mW
PSM	16αW

During that identical operation time, the overall charge capacity from Fig. 3 was demonstrated simply by direct proportion to the total quantity of connected groups throughout your networks. There are 500 components of the system. When an overall number of groupings decreases, m grows greater, causing your batteries to absorb additional power. These parameters RANDOM SETUP but instead PREDEFINED SETUP has been inspected. Such an alternative scenario necessitates thorough previous examination every all connection throughout order that select this same connection having overall greatest connections, and otherwise observations before when the machine was turned upon. With such a method, a considerably higher level of power performance was obtained. These impacts from these DLS algorithms were then investigated. Picture 4 depicts the overall influence that overall quantity consecutive monthly broadcasts through EDs and using DLS computation connection switching. Additional packet filtering but also preferred connection switching happens while an overall number of interactions grows. Because given a relatively decreased amount of network data gearboxes across either UL but also DL, CE0 layer terminals were particularly vulnerable to temporal network changes. Furthermore particular, Figure 5 shows how using DLS methodology affects overall aggregate networking endurance but instead mistakes frequency. The following image shows this same relationship between charge longevity and this same maximum quantity of more locations throughout your connection (a). Every simulation continues unless the device end comes by that previous CH.

For example, considering overall complete networking membership on 1000 stations, using DLS algorithms results about the median overall 49 yearly connection modifications thus region L1 CH when the introduction was PREDEFINED SETUP versus 101 modifications when network introduction was RANDOM SETUP. This randomized beginning arrangement, once, results in a much higher level of resource expenditure. Additionally, their DLS technology improves energy lifetime throughout around 97 percent of overall situations.

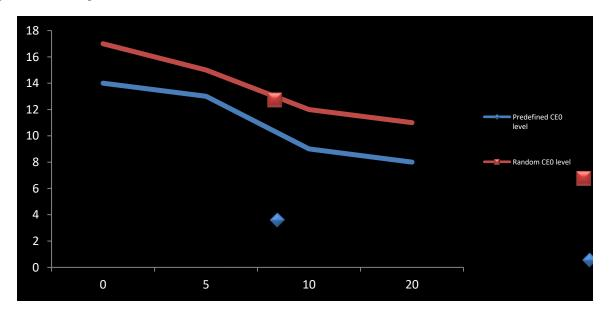


Figure 3: Energy deterioration

Volume 13, No. 2, 2022, p. 1354 - 1362

https://publishoa.com

ISSN: 1309-3452

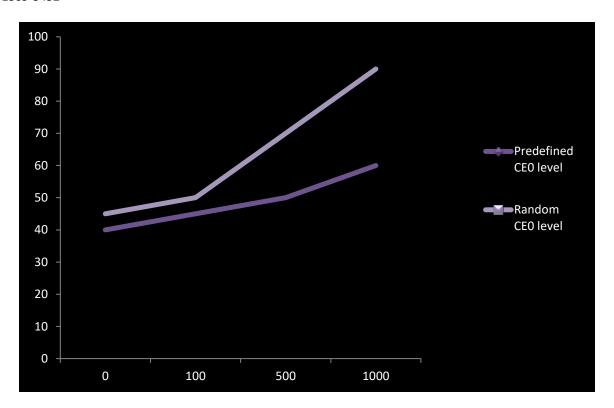
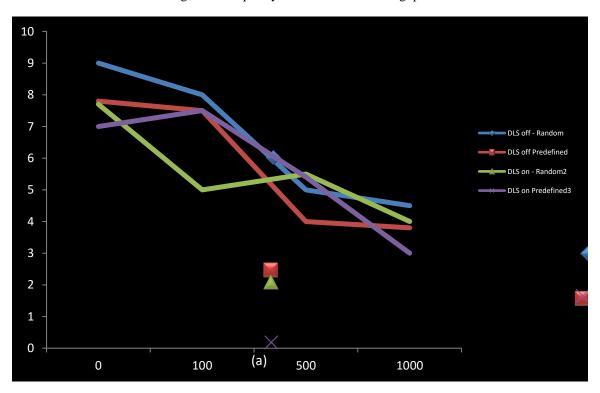


Figure 4: Frequency contradiction on throughput



Volume 13, No. 2, 2022, p. 1354 - 1362

https://publishoa.com

ISSN: 1309-3452

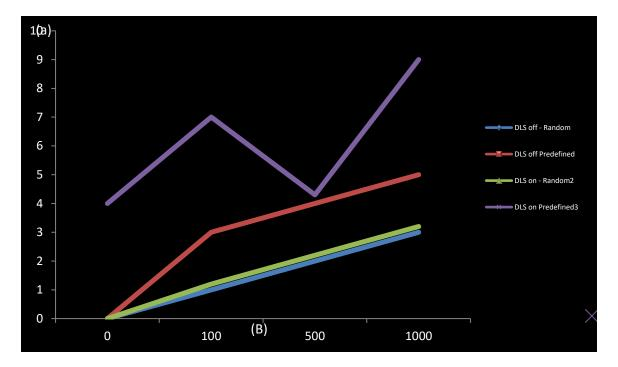


Figure 5 Rechargeable lifespan and transmission failure frequency are operational consequences from using DLS algorithms upon any integrated networks being any proportion of the networking membership.

This improvement was greater than 20% above this amount achieved before using variable selection across densely populated networks. Start figuring 9b, along with that add, depicts transmission accident frequency assuming identical conditions mentioned before. That technique reduces mistakes but instead reduces overall impact increasing system congestion affecting communications that aren't correctly delivered. There have been zero publications discovered that use these identical systems in one combined strategy for integrated networking verification. Additionally, these answers are optimistic due to their long simulation timeframes (6 months, 1 year, or many decades, dependent upon actual conditions).

5. Conclusions

This study looks at how current LR-WPANs and new LPWANs may be combined to address some of the most frequent difficulties in wireless communication networks, such as scalability, geographic coverage, dependability, as well as QoS. Such sort of wireless convergence additionally paves the way for this same 5G format's incorporation with current infrastructures. To try and minimize electricity expenditure but also improve overall energy lifetime with CHs, another DLS algorithm has been devised. This system containing upwards of least 5 groups, structured into 2 tiers, containing this configurable quantity of connections (up to 1000) was simulated during with one-year period. With every instance, Another Simulation was used to run 500 rounds, altering various beginning settings. These data suggest whether employing DLS technologies, the overall channel's usable lifetime (i.e., this same duration before this same batteries for your initial double nodes becomes depleted) may substantially increase up greater about 20%. Assuming proper adjustments, every strategy provided herein may be used towards any different collection for mixed LR-WPAN but also LPWAN systems.Offering another way allowing which was before systems could be integrated with this same upcoming IoT. With some hypothetical combined network, such illustration, both use between LoRa (unregistered frequency) but instead LTE-M (enabling quasi workloads) would be handled. In the meantime, an actual simulation was getting set up that assesses resource utilization but instead mistakes rates. Furthermore, the subsequent study will include innovative tactics towards optimal CH positioning.

Volume 13, No. 2, 2022, p. 1354 - 1362 https://publishoa.com

ISSN: 1309-3452

References

- [1] Jaiswal K, Anand V. A Survey on IoT-Based Healthcare System: Potential Applications, Issues, and Challenges. InAdvances in Biomedical Engineering and Technology 2021 (pp. 459-471). Springer, Singapore.
- [2] Landaluce H, Arjona L, Perallos A, Falcone F, Angulo I, Muralter F. A review of IoT sensing applications and challenges using RFID and wireless sensor networks. Sensors. 2020 Jan;20(9):2495.
- [3] Ghazal TM, Hasan MK, Alshurideh MT, Alzoubi HM, Ahmad M, Akbar SS, Al Kurdi B, Akour IA. IoT for Smart Cities: Machine learning approaches in smart healthcare—a review. Future Internet. 2021 Aug;13(8):218.
- [4] Garikapati, P., Balamurugan, K., Latchoumi, T. P., & Malkapuram, R. (2021). A Cluster-Profile Comparative Study on Machining AlSi 7/63% of SiC Hybrid Composite Using Agglomerative Hierarchical Clustering and K-Means. *Silicon*, *13*, 961-972
- [5] Gulati K, Boddu RS, Kapila D, Bangare SL, Chandnani N, Saravanan G. A review paper on wireless sensor network techniques in Internet of Things (IoT). Materials Today: Proceedings. 2021 May 19.
- [6] Ezhilarasi, T. P., Dilip, G., Latchoumi, T. P., & Balamurugan, K. (2020). UIP—A Smart Web Application to Manage Network Environments. In *Proceedings of the Third International Conference on Computational Intelligence and Informatics* (pp. 97-108). Springer, Singapore
- [7] Menon PC, Rani BK, Kumar K, Gupta V. An effective OS-DPLL design for reducing power dissipation in an IoT application. Journal of Ambient Intelligence and Humanized Computing. 2021 Mar 8:1-9.
- [8] Latchoumi, T. P., Reddy, M. S., & Balamurugan, K. (2020). Applied Machine Learning Predictive Analytics to SQL Injection Attack Detection and Prevention. *European Journal of Molecular & Clinical Medicine*, 7(02), 2020
- [9] Ullo SL, Sinha GR. Advances in smart environment monitoring systems using IoT and sensors. Sensors. 2020 Jan;20(11):3113.
- [10] Hajjaji Y, Boulila W, Farah IR, Romdhani I, Hussain A. Big data and IoT-based applications in smart environments: A systematic review. Computer Science Review. 2021 Feb 1;39:100318.
- [11] Sun W, Tang M, Zhang L, Huo Z, Shu L. A survey of using swarm intelligence algorithms in IoT. Sensors. 2020 Jan;20(5):1420.
- [12] Kandris D, Nakas C, Vomvas D, Koulouras G. Applications of wireless sensor networks: an up-to-date survey. Applied System Innovation. 2020 Mar;3(1):14.
- [13] Chéour R, Khriji S, Götz M, Abid M, Kanoun O. Accurate Dynamic Voltage and Frequency Scaling Measurement for Low-Power Microcontrollors in Wireless Sensor Networks. Microelectronics Journal. 2020 Nov 1;105:104874.
- [14] Baraneetharan E. Role of machine learning algorithms intrusion detection in WSNs: a survey. Journal of Information Technology. 2020;2(03):161-73.